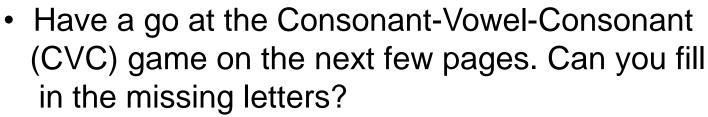





i n m d


We are learning Phase 2 Set 2 sounds

- Practise saying the sounds with your child.
- Watch the BBC Bitesize video with the Word Wizards:
- https://www.bbc.co.uk/bitesize/topics/zf2yf4j/articles/zk3947h



• Play I Spy sounds using the picture board on the website.







 Collect bottle tops from the recycling and use these to write on the sounds. Try and make 3 of each sound. Turn them upside down and take in turns to turn one over and say the sound.

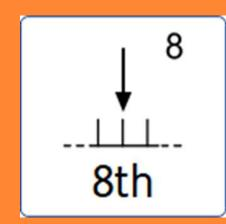
- You could make sight word pebbles to practise the tricky words we have learnt so far. Pop them in a bag or lay them out upside down. Take in turns to choose a pebble and say the word. OR copy/print out the Tricky Words flash cards on the website this week.
- Why not hide the pebbles or bottle tops in your house or garden and have a phonics scavenger hunt?
- Please send us some photos on Evidence for Learning! And have fun ©

This week's tricky words to practise reading:

you there me just help



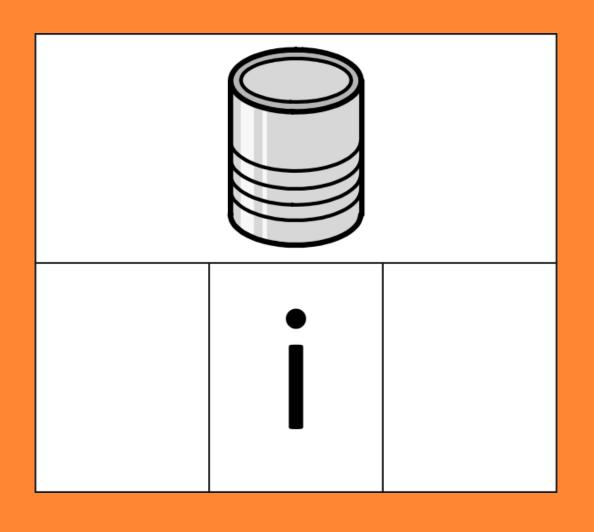


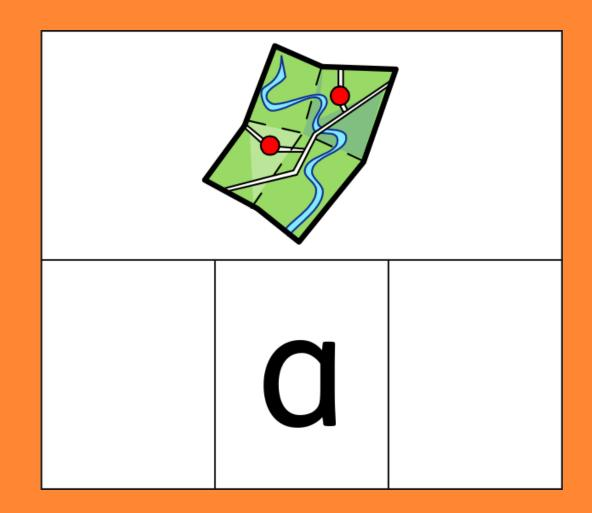


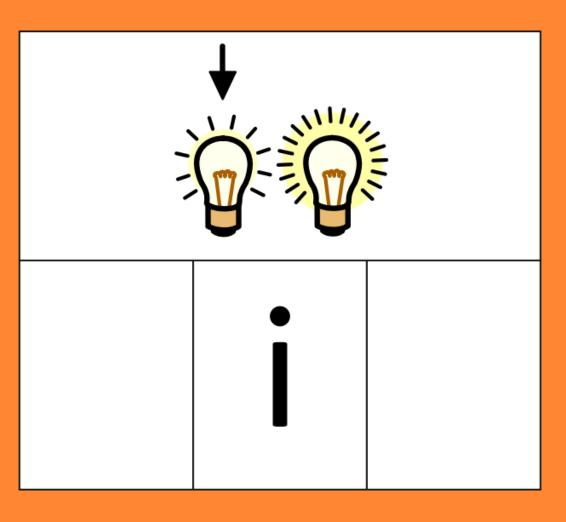


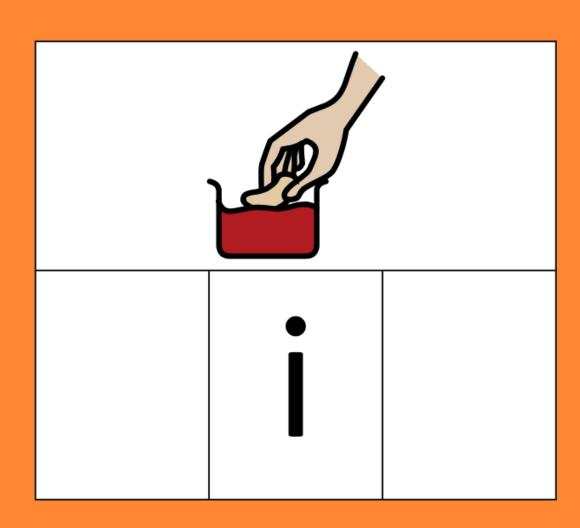
S	t	p
n	m	d


Can you find the missing letters for all these words?
They will all be letters from the box on the left



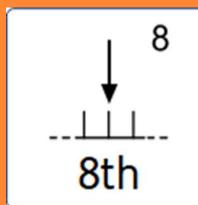


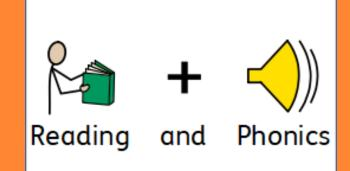




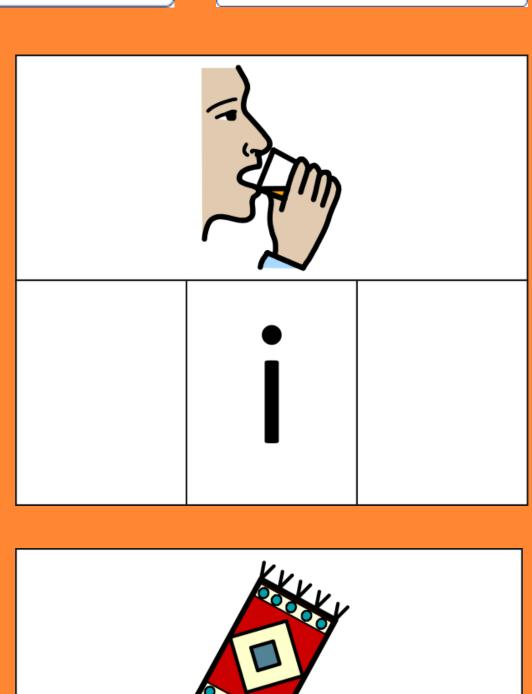









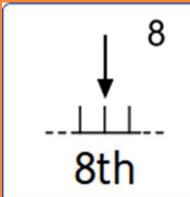
Nednesda	y Ju	July	
S	t	p	
n	m	C	
	zzZ		
	a		

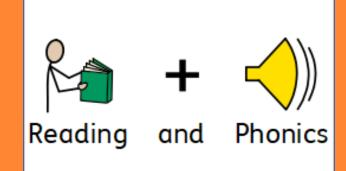




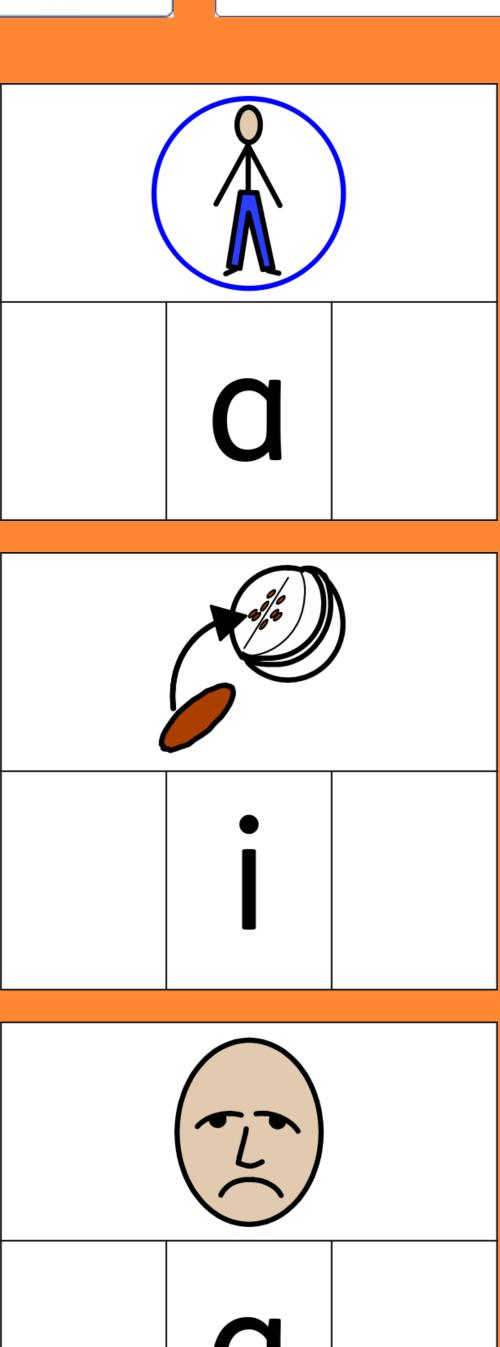








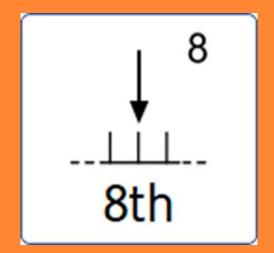



July		
S	t	p
n	m	d
	a	

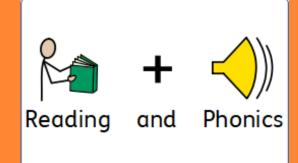












Reading: Read with your child and ask them questions using the relevant levels below for guidance.

Source of noise	Level 1 Matching
What can you hear?	Find one like this
Imitation	Naming actions
Say this	What are you doing?
Naming people Who is that?	Naming objects What is this/that?
Remembering objects in book	Remembering activities seen/done
What did you see?	What did you see/do?
Identifying differences	Level 2 Describe the scene
How are these different?	What's happened? What is happening?
Naming object from a category	Remembering information
Tell me something that's a (type of)	Who? What? Where?
Identifying object functions  Show me the one we use for	Finish thiseg "I like I wishI can"
Find something that	"The (object) is (verb/adjective)."
Attending to 2 characteristics	Identify and describe characteristics of objects
Find something that is and	What size is it? What shape? What colour? How many?
<b>.</b>	How does it taste? Smell? Feel? Where is it?
Follow 2 stage directions	Level 3 Identify an object used with another
Do thisand then	Find me one to use with this.
Identify similarities	Describe an event that might happen
How are these the same?	What will happen next?
Understanding negatives/Identify objects by exclusion Which one is not?	Retell a routine sequence/Give directions  Tell me what to do.
Identify alternative	Assume role of another
Tell me something else we could use/do.	What would (could/might) they (she/he) do (say/think)?
, and the second se	(
Generalise about a set of events	Describe sequence of pictures logically
What happened to all of these?	Tell me the story/what happened.
Defining a word	Change pictures in a sequence
What is a?	Make these into a story.
	Show me the first/middle/last.
Explaining obstacles to a solution Why can't we?	Level 4 Predicting changes  What will happen if?
Explaining an observation	Justifying a prediction
How can we tell?	Why did/is?
Problem solving/Selecting means to a goal	Identifying a cause of an event
How could we fix it? What could we use?	Why did it/that happen?
Explaining means to a goal	Formulate a solution
Why should we use/do that?	What could you do? How could we fix it?
Explaining emotions/reactions of people/objects	Explaining construction of objects
Why is doing that?	Why is made of?

Have you got a cosy corner or den where you could share stories together? Perhaps you could make one together.

